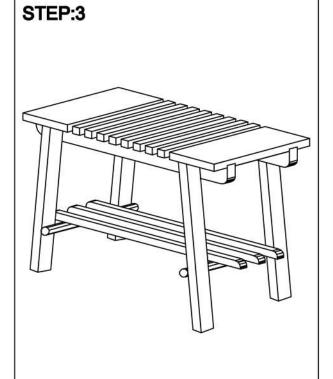
ASSEMBLY INSTRUCTION

Keep bench top faced down in packing materials during assembly to protect surface



Attention:

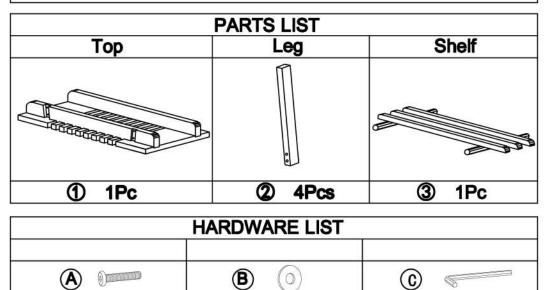
When building the Edo bench, you will be fixing 16 screws.

As there are so many screws, it is important to firstly have all the components in place with screws only LOOSELY TIGHTENED.

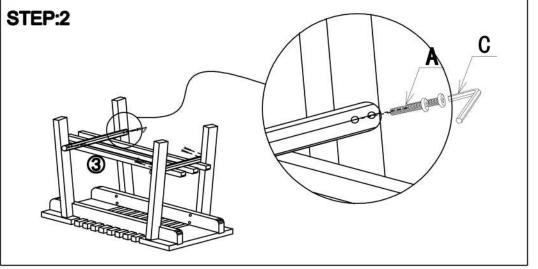
Then, when you are sure that all the screws are correctly aligned, you can fully tighten them.

ITEM NAME : EDO BENCH PRODUCT CODE : ST BENCH EDO

16PCS



8PCS



1PC